

# ADMINISTRATIVE POLICY STATEMENT GEORGIA MARKETPLACE

Policy Name		Policy Number	Date Effective	
Serum Biomarker Panel Testing in Systemic Lupus Erythematosus and Rheumatoid Arthritis		AD-1013	01/01/2021-06/30/2022	
Policy Type				
Medical	ADMINISTRATIVE	Pharmacy	Reimbursement	

Administrative Policy Statements prepared by CareSource and its affiliates are derived from literature based on and supported by clinical guidelines, nationally recognized utilization and technology assessment guidelines, other medical management industry standards, and published MCO clinical policy guidelines. Medically necessary services include, but are not limited to, those health care services or supplies that are proper and necessary for the diagnosis or treatment of disease, illness, or injury and without which the patient can be expected to suffer prolonged, increased or new morbidity, impairment of function, dysfunction of a body organ or part, or significant pain and discomfort. These services meet the standards of good medical practice in the local area, are the lowest cost alternative, and are not provided mainly for the convenience of the member or provider. Medically necessary services also include those services defined in any Evidence of Coverage documents, Medical Policy Statements, Provider Manuals, Member Handbooks, and/or other policies and procedures.

Administrative Policy Statements prepared by CareSource and its affiliates do not ensure an authorization or payment of services. Please refer to the plan contract (often referred to as the Evidence of Coverage) for the service(s) referenced in the Administrative Policy Statement. If there is a conflict between the Administrative Policy Statement and the plan contract (i.e., Evidence of Coverage) will be the controlling document used to make the determination.

According to the rules of Mental Health Parity Addiction Equity Act (MHPAEA), coverage for the diagnosis and treatment of a behavioral health disorder will not be subject to any limitations that are less favorable than the limitations that apply to medical conditions as covered under this policy.

### **Table of Contents**

Adn	Administrative Policy Statement1		
A.	Subject	2	
B.	Background	2	
	Definitions		
	Policy		
	Conditions of Coverage		
	Related Policies/Rules		
	Review/Revision History		
		5	



Effective Date: 01/01/2021



## Serum Biomarker Panel Testing in Systemic Lupus Erythematosus and Rheumatoid Arthritis

#### B. Background

Rheumatic diseases such as Systemic Lupus Erythematosus (SLE) and Rheumatoid Arthritis contribute significantly to many who are affected through reduced quality of life, increased disability, and premature mortality.

The widely variable clinical expression of these disorders combined with the limited specificity and sensitivity in many diagnostic tests can contribute to the challenge of unequivocally and promptly establishing a specific diagnosis in these disorders. Clinical societies have established classification criteria for clinical trials and epidemiologic studies. Their utility in clinical practice however may be limited and requires further investigation.

The diagnosis of SLE or RA is often based upon clinical judgement, careful integration of the patient's history and physical findings combined with selected laboratory and radiographic tests, often with serial assessments over time.

With the development of effective disease-modifying anti-rheumatic drugs (DMARDS) and their early introduction into treatment regimens as a standard of care in RA the importance of early and accurate diagnosis and the ability to monitor treatment response has been heightened.

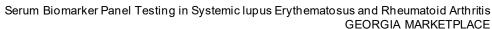
A variety of scoring systems are utilized to assess disease activity in RA (including but not limited to: Disease Activity Score (DAS), Disease Activity Score employing 28 joint counts (DAS28), Simplified Disease Activity Index (SDAI), Clinical Disease Activity Index (CDAI) and Routine Assessment of Patient Index Data-3 (RAPID3).

In establishing the diagnosis of SLE, routine laboratory tests are often supplemented with more specialized tests including: erythrocyte sedimentation rate (ESR), C - reactive protein (CRP), complement levels (C3, C4 and CH50), antiphospholipid antibodies and antinuclear antibodies (ANA). Among the latter is a constellation of antibodies that include anti-double-stranded DNA (anti-dsDNA), anti-smooth muscle antibodies (Anti-Sm Abs), anti-Ro/SSA, and anti-La/SSB, anti-U1 RNP antibodies, anti-ribosomal P protein antibodies.

In RA rheumatoid factor (RF) and anti-citrullinated peptide/protein antibodies (anti CCP antibodies) are often measured along with ESR and CRP.

The sensitivity and specificity of these serum immune biomarkers varies considerably among patients, limiting their value. As a result, investigative laboratories have sought to establish proprietary algorithms and index scoring methodologies to assist in establishing a diagnosis, estimating prognosis, and monitoring disease activity. Among these include, but are not limited to, the following:





AD-1013

Effective Date: 01/01/2021

A single prospective cohort study (N=101) and 7 retrospective studies (n+74 to 235) have addressed the predictive capacity of this panel to assess prognosis and manage early disease in RA. While evidence suggested some degree of correlation between the MBDA and these functions, the overall quality of the evidence is low (retrospective design in 7 of the 8 studies). Further, there was some conflicting data and none of the studies assessed long-term outcomes.

The Avise CTD (Exagen Diagnostics) is a commercially available panel containing 22 different biomarkers. Avise CTD is a combination of two smaller panels, Avise Lupus, a 10-marker panel that includes common SLE tests, as well as CB-CAPs and Avise CTD, a 12-marker panel that focuses on connective tissue diseases/autoimmune disorders other than SLE. The collection of biomarkers in Avise CTD includes nuclear antigen antibodies markers to help distinguish connective tissue disease, a RA panel to rule-in or rule-out RA, an antiphospholipid syndrome panel to assess risk for thrombosis and cardiovascular events, and a thyroid panel to help rule-in or rule-out Graves disease and Hashimoto disease.

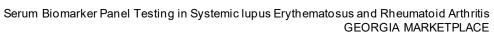
The 10-marker Avise Lupus test consists of various auto-antibodies (ANA, anti-dsDNA, antimutated citrullinated vimentin (Anti-MCV), C4d erythrocyte-bound complement fragment, C4d lymphocyte-bound complement, anti-Sm, Jo-1, Sci-70, CENP, SS-B/La).

The Avise CTD test consists of the Avise Lupus test <u>plus</u> the following: Auto-antibodies (U1RNP, RNP70, SS-A/Ro); Rheumatoid arthritis auto-antibodies (rheumatoid factor IgM, rheumatoid factor IgA, anticyclic citrullinated peptide IgG); Anti-phospholipid syndrome auto-antibodies (cardiolipin IgM, cardiolipin IgG,  $\beta$ 2-glycoprotein 1 IgM); Thyroid auto-antibodies (thyroglobulin IgG, thyroid, thyroid peroxidase); ANA (antinuclear antibody); anti-dsDNA (antibodies to double-stranded DNA); anti-Sm (antibodies to Smith nuclear antigen); Ig (immunoglobulin); CTD )connective tissue disease).

All 22 of the markers are assessed when the Avise CTD is ordered. The Avise CTD uses a three-step process. The ten-marker panel is done as follows:

- Tier 1 Lupus assessments: includes tests for anti-Sm, EC4d, BC4d, and anti-dsDNA. If any of these tests are positive, the results are considered suggestive of SLE and further testing is not done. Test results greater than 10 U/mL for anti-Sm, greater than 75 U/mL for EC4d, greater than 200 U/mL for BC4d, and greater than 301 U/mL for anti-dsDNA are considered to be positive findings. Positive findings for anti-dsDNA are confirmed with a Crithidialuciliae assay.
- Tier 2 Lupus assessments: If Tier 1 tests are negative, an index score consisting of results of tests for ANA, EC4d/BC4d, anti-MCV, anti-Jo-1, Anti-Sci-70, Anti-CENP, anti Ss-B/La is formulated. The index score is a rating of how strongly SLE is suggested from the test results. The score is devised using a proprietary algorithm and can range from -5 (highly nonsuggestive of SLE) to +5 (highly suggestive of SLE). Scores in the range of -0.1 to 0.1 are considered nonconclusive.
- The 12-marker panel is done as an added-on third step to further assist with the differential diagnosis of connective tissue disease. In addition, ANA testing is done by enzyme-linked immunosorbent assay and by indirect immunofluorescence (IIF).





AD-1013

Effective Date: 01/01/2021

Exagen also offers the Avise Lupus Prognostic test, a ten-marker panel that can be ordered with the Avise Lupus/Avise CTD panels. The prognostic test focuses on patients' risk of lupus nephritis, neuropsychiatric SLE, thrombosis, and cardiovascular events. This test includes anti-C1q, anti-ribosomal P, anti-phosphatidylserine/prothrombin immunoglobulin (Ig) M and IgG, anti-cardiolipin IgM, IgG, and IgA and anti-β2-glycoprotein 1 IgM, IgG, and IgA. Four of the ten markers are included in both panel tests.

A multicenter cross sectional study of 210 patients with SLE reported on a 5 marker panel that included the components of the Avise test for SLE. This study, which was coauthored by investigators from Exagen Diagnostics, has not been independently validated in order to assess the safety or impact on health outcomes or patient management.

Clinical laboratories may develop, validate, and market tests under the regulatory standards of the Centers for Medicare & Medicaid Services (CMS) Clinical Laboratory Improvement Act (CLIA) of 1988. The above reference tests comply with CLIA specifications.

#### C. Definitions

- Rheumatoid Arthritis (RA) is a symmetric, inflammatory, peripheral polyarthritis of
  unknown etiology. It typically leas to deformity through the stretching of tendons and
  ligaments and destruction of joints through the erosion of cartilage and bone. If it is
  untreated or unresponsive to therapy, inflammation and joint destruction lead to loss
  of physical function, inability to carry out daily tasks of living, and difficulties in
  maintaining employment.
- Systemic Lupus Erythematosus (SLE) is a chronic inflammatory disease of unknown cause that can affect virtually any organ of the body most commonly the skin, heart, joints, lungs, blood vessels, liver, kidneys, and nervous system. Immunologic abnormalities, especially the production of a number of antinuclear antibodies (ANA), are a prominent feature of the disease. SLE is not usually but common increases in mortality occur from cardiovascular disease due to atherosclerosis. SLE can also cause kidney failure. Symptoms such as joint and muscle pain can impact quality of life and ability to function. SLE also increases risks of infection, cancer, avascular necrosis, and complications in pregnancy such as preeclampsia and preterm birth.
- **Biomarkers** A characteristic that is objectively measured and evaluated as an indicator of normal biological processes, pathogenic processes, or pharmacologic responses to a therapeutic intervention.

#### D. Policy

I. Based on a lack of evidence in current peer reviewed medical literature CareSource considers the following panels for the diagnosis, prognosis, and/or management of SLE and other indications to be experimental, investigational, and not medically necessary:



Serum Biomarker Panel Testing in Systemic lupus Erythematosus and Rheumatoid Arthritis GEORGIA MARKETPLACE

AD-1013

Effective Date: 01/01/2021

- Diagnostic tests: Avise CTD (SLE and Connective Tissue Disease test), Avise Lupus (SLE Diagnostic test), Avise APS (Antiphospholipid Syndrome test)
- Prognostic tests: Avise SLE Prognostic (SLE Prognostic test), AVISE PC4D (History of SLE thrombosisAvise Anti-CarP (RA diagnosis and prognosis)
- Monitoring tests: Avise SLE Monitor (SLE disease monitoring test), <u>Avise MTX</u> (methotrexate polyglutamates test), <u>Avise HCQ</u> (hydroxychloroquine measuring test)
- E. Conditions of Coverage NA
- F. Related Policies/Rules
  Experimental or Investigational Item or Service

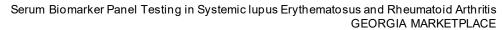
#### G. Review/Revision History

	DATES	ACTION
Date Issued	01/08/2020	
Date Revised	10/14/2020 01/04//2020	Updated references and removed stats. Changed from MM
Date Effective	01/01/2021	
Date Archived	06/30/2022	This Policy is no longer active and has been archived. Please note that there could be other Policies that may have some of the same rules incorporated and CareSource reserves the right to follow CMS/State/NCCI guidelines without a formal documented Policy

#### H. References

- 1. Centers for Disease Control and Prevention. Systemic lupus erythematosus (SLE). Retrieved October 8, 2020 from www.cdc.gov
- 2. Centers for Disease Control and Prevention. Rheumatoid Arthritis (RA). Retrieved October 8, 2020 from www.cdc.gov
- 3. Myasoedova E, Crowson CS, Kremers HM, Therneau TM, Gabriel SE. Is the incidence of rheumatoid arthritis rising?: results from Olmsted County, Minnesota, 1955-2007. Arthritis and rheumatism. 2010 Jun; 62(6):1576-82.
- 4. Taylor, P. (2019, March 07). Biologic markers in the diagnosis and assessment of rheumatoid arthiritis. Retrieved October, 2 2020 from www.uptodate.com
- 5. Clin Pharmacol Ther. 2001 Mar; 69(3):89-95. Biomarkers and surrogate endpoints: preferred definitions and conceptual framework.
- 6. Petri M, Orbai AM, Alarcón GS, et al. Derivation and validation of the Systemic Lupus International Collaborating Clinics classification criteria for systemic lupus erythematosus. Arthritis Rheum 2012; 64:2677.
- Hochberg MC. Updating the American College of Rheumatology revised criteria for the classification of systemic lupus erythematosus. Arthritis Rheum 1997; 40:1725.
- 8. Aletaha D, Neogi T, Silman AJ, et al. 2010 rheumatoid arthritis classification criteria: an American College of Rheumatology/European League Against Rheumatism collaborative initiative. Ann Rheum Dis 2010; 69:1580
- 9. Hayes. (2016, October 17). Avise CTD (Exagen Diagnostics). Retrieved October 2, 2020 from www.hayes.com





AD-1013

Effective Date: 01/01/2021

- 10. Kalunian KC, Chatham WW, Massarotti EM. Dervieux T, et al. Arthritis & Rheumatism. 64(12):4040-7, December 2012.
- 11. Biomarkers Definition Working Group, convened by the National Institutes of Health Director's Initiative on Biomarkers and Surrogate Endpoints. Clin Pharmacol Therapeutics. 2001;69: 89–95

The Administrative Policy Statement detailed above has received due consideration as defined in the Administrative Policy Statement Policy and is approved.

