

# MEDICAL POLICY STATEMENT Ohio Medicare Advantage

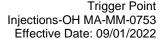
Offic Medicare Advantage			
Policy Name & Number	Date Effective		
Trigger Point Injections-OH MA-MM-0753	09/01/2022		
Policy Type			
MEDICAL			

Medical Policy Statement prepared by CareSource and its affiliates are derived from literature based on and supported by clinical guidelines, nationally recognized utilization and technology assessment guidelines, other medical management industry standards, and published MCO clinical policy guidelines. Medically necessary services include, but are not limited to, those health care services or supplies that are proper and necessary for the diagnosis or treatment of disease, illness, or injury and without which the patient can be expected to suffer prolonged, increased or new morbidity, impairment of function, dysfunction of a body organ or part, or significant pain and discomfort. These services meet the standards of good medical practice in the local area, are the lowest cost alternative, and are not provided mainly for the convenience of the member or provider. Medically necessary services also include those services defined in any Evidence of Coverage documents, Medical Policy Statements, Provider Manuals, Member Handbooks, and/or other policies and procedures.

Medical Policy Statements prepared by CareSource and its affiliates do not ensure an authorization or payment of services. Please refer to the plan contract (often referred to as the Evidence of Coverage) for the service(s) referenced in the Medical Policy Statement. If there is a conflict between the Medical Policy Statement and the plan contract (i.e., Evidence of Coverage), then the plan contract (i.e., Evidence of Coverage) will be the controlling document used to make the determination. According to the rules of Mental Health Parity Addiction Equity Act (MHPAEA), coverage for the diagnosis and treatment of a behavioral health disorder will not be subject to any limitations that are less favorable than the limitations that apply to medical conditions as covered under this policy.

#### **Table of Contents**

Α.	Subject	. 2
	Background	
	Definitions	
	Policy	
	Conditions of Coverage	
	Related Policies/Rules	
	Review/Revision History	
	References	





# A. Subject Trigger Point Injections

#### B. Background

Myofascial trigger points are self-sustaining hyper-irritative foci in any skeletal muscle, often occurring in response to strain produced by acute or chronic overload. There is no associated neurologic deficit, and the pain may be aggravated by hyperextension of the spine, standing and walking. These trigger points produce a referred pain pattern characteristic for that individual muscle. Each pattern becomes part of a single muscle myofascial pain syndrome (MPS) which is responsive to appropriate treatment. To successfully treat chronic myofascial pain syndrome, each single muscle syndrome needs to be identified along with every perpetuating factor. The purpose of a trigger point injection (TPI) is to treat not only the symptom but also the cause through the injection of a single substance (e.g., a local anesthetic) or a mixture of substances (e.g., a corticosteroid with a local anesthetic) directly into the affected body part in order to alleviate inflammation and pain.

Interventional procedures for management of pain should be part of a comprehensive pain management care plan that incorporates an initial trial of conservative treatment utilizing appropriate medications, physical therapy modalities and behavioral support as needed.

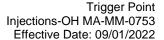
Interventional procedures for the management of pain unresponsive to conservative treatment should be provided only by healthcare providers within their scope of practice who are qualified to deliver these health services.

#### C. Definitions

- Acute Pain Pain that lasts less than 4 weeks.
- Subacute Pain Pain that has lasted between 4 weeks and 12 weeks.
- Trigger Point A hyper excitable area of the body, where the application of a stimulus will provoke pain to a greater degree than in the surrounding area. The purpose of a trigger point injection is to treat not only the symptom but also the cause through the injection of a single substance (e.g., a local anesthetic) or a mixture of substances (e.g., a corticosteroid with a local anesthetic) directly into the affected body part in order to alleviate inflammation and pain.

#### D. Policy

- I. Trigger Point Injections Initial Injections
  - A. Trigger point injections of anesthetic and/or corticosteroid for back pain, neck pain, or myofascial pain syndrome will be considered medically necessary when pain has persisted despite appropriate medical management and **ALL** the following criteria are met:
    - 1. Patient presents with new (acute or subacute) localized pain, occurring in the last 3 months:
    - 2. Patient has been refractory or intolerant of conservative therapies for at least 1 month, including at least ONE of the following:





- Bed rest:
- Active exercise;
- Ultrasound;
- Range of motion;
- Heating or cooling treatments;
- Massage;
- 3. TPIs are being given as a part of an overall conservative management (usually short term) plan, including **at least ONE** of the following:
  - Physical therapy;
  - Occupational therapy;
  - Physician supervised home exercise program (HEP);
  - Manipulative therapy;
- 4. Pharmacotherapies are being administered, including **at least ONE** of the following (opioid narcotics are not required for consideration):
  - Non-steroidal anti-inflammatory drugs (NSAIDS);
  - Muscle relaxants;
  - Non-narcotic analgesics;
  - Anti-depressants;
- 5. The patient must have a diagnosis for which the trigger point injection is an appropriate treatment; **ALL** the following information must be documented in the patient's medical record:
  - a. Proper evaluation including a patient history and physical examination leading to diagnosis of the trigger point;
  - b. The reason or reasons for selecting this therapeutic option:
  - c. The affected muscle or muscles;
  - d. The muscle or muscles injected and the number of injections;
  - e. The frequency of injections required;
  - f. The name of the medication used in the injection:
  - g. The results of any prior treatment;
  - h. Corroborating evidence that the injection is medically necessary.
- B. Localization techniques to image or otherwise identify trigger point anatomic locations are not indicated and will not be covered for payment when associated with trigger point injection procedures.
- II. Trigger Point Injections Subsequent Injections
  - A. Trigger point injections should be repeated only if doing so is reasonable and medically necessary. For trigger point injections of a local anesthetic or a steroid, payment will be made for no more than 8 dates of service per calendar year per patient.
  - B. Injections may be repeated only with documented positive results to the most recent trigger point injection of the same anatomic site. Documentation should include at least 50% improvement in pain, functioning, and activity tolerance.
- III. There is no laboratory or imaging test for establishing the diagnosis of trigger points. Diagnosis is dependent upon a detailed history and a thorough directed examination.



The following clinical features are present most consistently and are helpful in making the diagnosis:

- A. History of onset and its cause (injury, sprain, etc.);
- B. Distribution of pain;
- C. Restriction of movement;
- D. Mild muscle specific weakness;
- E. Focal tenderness of a trigger point;
- F. Palpable taut band of muscle in which trigger point is located;
- G. Local taut response to snapping palpitation;
- H. Reproduction of referred pain pattern upon most sustained mechanical stimulation of the trigger point.

#### IV. Payment Information

- A. Certain trigger point injection procedure codes specify the number of injection sites. For these codes, the unit of service is different from the number of injections given.
- B. Payment may be made for one unit of service of the appropriate procedure code reported on a claim for service rendered to a particular patient on a particular date.
- C. A trigger point injection is normally considered to be a stand-alone service. No additional payment will be made for an office visit on the same date of service unless there is an indication on the claim (e.g., in the form of a modifier appended to the evaluation and management procedure code) that a separate evaluation and management service was performed.

## E. Conditions of Coverage N/A

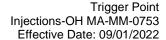
## F. Related Policies/Rules N/A

#### G. Review/Revision History

	DATE	ACTION
Date Issued	05/13/2020	New Policy
Date Revised	09/01/2020 05/26/2021 04/12/2022	Revisions include: <i>such as</i> was changed to <i>ONE of the following</i> : I. B. 2. and 3.  Annual Update: Removed PA language.  Annual Review; updated references, formatting, split criteria into initial and subsequent injections, added conservative care modalities
Date Effective	09/01/2022	
Date Archived		

#### H. References

1. Benzon HT, et al. Practice guidelines for chronic pain management: an updated report by the American Society of Anesthesiologists Task Force on chronic pain





management and the American Society of Regional Anesthesia and Pain Medicine. Anesthesiology. 2010 Apr;112(4):810-833. Retrieved March 1, 2022 from www.anesthesiology.pubs.asahq.org.

- Chou R. (June 10, 2021). Subacute and chronic low back pain: nonsurgical interventional treatment. UpToDate. Retrieved on March 1, 2022 from www.uptodate.com.
- 3. Gerwin R. Myofascial trigger point pain syndromes. Semin Neurol. 2016 Oct;36(5):469-473. Retrieved March 1, 2022 from www.ncbi.nlm.nih.gov.
- 4. Isaac Z. (2021 November 16). Management of non-radicular neck pain in adults. UpToDate. Retrieve April 12, 2022 from www.uptodate.com.
- 5. Meyer GW. (2020 October 5). Anterior cutaneous nerve entrapment syndrome. UpToDate. Retrieved April 12, 2022 from www.uptodate.com.
- 6. Manchikanti L, et al. Interventional techniques in the management of chronic pain: part 2.0. Pain Physician. 2001 Jan;4(1):24-96. Retrieved March 1, 2022 from www.painphysicianjournal.com.
- 7. Moynihan LK, Elkadry E. (2021 September 16). Myofascial pelvic pain syndrome in females: treatment. UpToDate. Retrieved April 12, 2022 from www.uptodate.com.
- Staal JB, et al., et al. Injection therapy for subacute and chronic low back pain: an updated Cochrane review. Cochrane Database Syst Rev 2008 Jul;2008(3):CD001824. Retrieved March 1, 2022 from www.ncbi.nlm.nih.gov.
- 9. Tu FF, As-Sanie S. (2022 January 4). Chronic pelvic pain in adult females: treatment. UpToDate. Retrieved April 12, 2022 from www.uptodate.com.

Independent medical review – Februrary 2018